# Product Catalog.

T O P S E L L E R S

2023-2024

**SLYDE INNOVATIONS** 

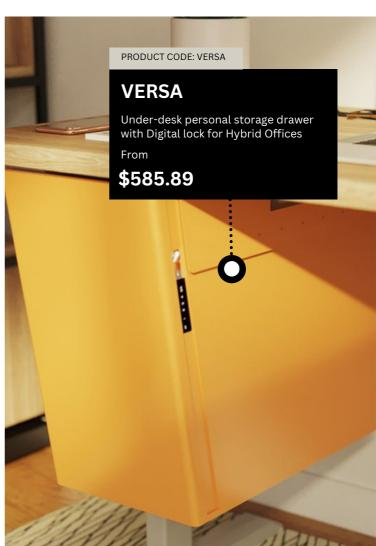
2023 / 2024 TOP SELLERS


# **SLYDE INNOVATIONS**

# **ACCESSORIES**




























FULL SPECS

PRODUCT: DIVYDE 2.0

ACCESSORIES: ORGANIZATIONAL FELT INSERTS, (OPTIONAL INSERT WITH CELLULAR CHARGING LID), DETACHABLE PEN CADDY FEATURES: EASY GRIP HANDLES, DURABLE YET LIGHTWEIGHT STEEL CONSTRUCTION, FITS INTO TOTEM PORTABLE WORKSTATION

**SPECS:** 19"(L) X 6.4"(W) X 9"(H)

FULL SPECS

PRODUCT: SYDECAR

ACCESSORIES: REMOVABLE TOP UTILITY TRAY, MOVABLE HOOK, ORGANIZATIONAL

FELT INSERTS

FEATURES: RECESSED CASTORS, FELT-LINED BOTTOM AND SHELF, BOTTOM CUT-OUT TO LOCK OVER DESK FEET, STURDY STEEL CONSTRUCTION, MADE IN N. AMERICA

**SPECS:** 16"(L) X 11.75"(W) X 23.33"(H)

FULL SPECS

PRODUCT: VERSA

► LEARN MORE

ACCESSORIES: DIGITAL OR KEY LOCKS,

REMOVABLE TRAY

FEATURES: INTEGRATED POWER, UNIVERSAL MOUNTING BRACKET, TAPERED FRONT, LIGHTWEIGHT STEEL W/DURABLE POWDER

COAT FINISH, EASY TO CLEA

**SPECS:** 18"(L) X 9.5"(W) X 18.06"(H)

FULL SPECS

PRODUCT: DRAWER 2.0 LEARN MORE

ACCESSORIES: OPTIONAL ADAPTER BRACKETS, DUPLEX USB PORTS 2.0, USB-C VENTILATED OPTION, INCORPORATED KEY

LOCK

FEATURES: SIMPLE 4 SCREW INSTALL, TRIPLEX

SURG PROTECTOR, CUSTOMIZABLE

**SPECS:** 10"(L) X 15.5"(W) X 3"(H) | 15"L

OPTION AVAILABLE

FULL SPECS

PRODUCT : TOTEM ESSENTIALS

► LEARN MORE

ACCESSORIES: INSERTS AND DIVIDERS FEATURES: THERMOFORM PLASTIC MOLDING

WITH LID, PORTABLE, MOUNTABLE

SPECS:

SHALLOW:17.25"(L) X 12.75"(W) X 3.5"

(H)

DEEP: 17.25"(L) X 12.75"(W) X 6"(H)

FULL SPECS

PRODUCT : DIVYDE

ACCESSORIES: DATA, USB, HDMI

CONNECTIONS, OPTIONAL SCREENS- ACRYLIC,

GLASS AND FELT

FEATURES: POWER OPTIONS AVAILABLE, CUSTOMIZATION AVAILABLE (100 UNIT MIN.)

**SPECS:** 23"OR 29"(L) X 6"(W) X 6"(H) OPTIONAL BACKING AT 12.2" HIGH

FULL SPECS

PRODUCT: VERSA LITE

ACCESSORIES: OPTIONAL TOP CUBBY WITH REMOVABLE FELT DRAWER, KEY LOCK FEATURES: UNIVESAL MOUNTING BRACKET, SMOOTH SLIDE TRACK, STURDY STEEL

CONSTRUCTION

**SPECS:** 16.25"(L) X 11"(W) X 19"(H)

FULL SPECS 🗐

PRODUCT: ESSENTIALS DRAWER

ACCESSORIES: STANDARD KEY LOCK FEATURES: SIMPLE 4 SCREW INSTALL, SLEEK LOW PROFILE DESIGN, EASILY FITS A 15" LAPTOP, RANGE OF COLOR CUSTOMIZATIONS

**SPECS:** 19.5" FRONT PANEL (16.25"

INTERNAL) W X 10.5"D X 2" H

FULL SPECS

**▶** LEARN MORE

PRODUCT : TOTEM

ENHANCED

ACCESSORIES: OPTIONAL-LAPTOP RISER, FELT INSERT WITH PHONE CHARGING LID,

PAPER TRAY, MOUNTING RAILS

FEATURES: COMES WITH SHOULDER STRAP

AND TRAY LID

SPECS:

SMALL: 16.6"(L) X 12.7"(W) X 6"(H) MEDIUM: 19.1"(L) X 13.5"(W) X 7.75"(H)

DEEP: 19"(L) X 13.5"(W) X 11.75"(H)

**SLYDE** 





# **SLYDE LOCKERS**

Modular system designed for modern workspaces and hybrid offices

## **ACCESSORIES & FEATURES**

- Sleek & modular system
- Personalized & customizable
- Two box sizes and three different heights
- Key, combination, digital, or RFID locking
- Storage for the TOTem Enhanced portable workstation
- Available in laminate or melamine
- Optional mail slot

FULL SPECS

WE OFFER A RANGE OF COLOR, MATERIAL, DIMENSION, & FINISH CUSTOMIZATIONS FOR SLYDE LOCKERS.





# **SLYDE LAPTOP LOCKER**

Sleek and secure laptop storage

## **ACCESSORIES & FEATURES**

- customizable
- Key, combination, digital, or melamine or RFID locking
- Sleek & modular system Seamlessly fits most • Personalized & laptop models
  - Available in laminate

WE OFFER A RANGE OF COLOR, MATERIAL, **DIMENSION, & FINISH CUSTOMIZATIONS** FOR SLYDE LOCKERS.

66.6"H (3.7"H/DRAWER) X 17.7"W X 19.7"D



# Locker Finishes

## Melamine



D1 - Whitened oak



J4 - Black



D2 - Amber oak



N3 - Pearl grey



D4 - Dark walnut



N2 - Cubanit grey



M1 - White



D5 - Grey wood



N1 - Dark grey



D3 - Sand Ash

## **HPL**



H12 - Grey



H13 - Cappuccino



H14 - Light yellow

T1 - Dark grey



H15 - Mint colour



H70 - White

## Metal



E - White



ME1 - Dusty rose



M - Metallic



ME2 - Avocado green



A - Black



S1 - Deep bronze





# **EVO SCREEN**

Stylish divider, screen, and storage all in one

## **ACCESSORIES & FEATURES**

- Modular and dynamic design Choice of inserts (laminate
- Durable powder-coat finish
- Single or double-height storage
- Can act as storage for the Slyde TOTem
- Choice of inserts (laminate cubbies, tempered glass, sliding doors, etc.)
- Build-your-own capabilities & endless configurations




WE OFFER A VARIETY OF COLOR,
MATERIAL-FINISH, AND INSERT
CUSTOMIZATIONS FOR THE EVO SCREEN

# **ACOUSTIC FABRIC SCREENS**

Immerse your workspace in a sea of tranquility and productivity with our cutting-edge acoustic panels and other solutions designed to improve your work environment. Crafted for seamless integration into the modern office, our acoustic products extend beyond traditional barriers.

\*\*Available in various sizes and colors









FULL SPECS

## **DESK SCREENS**

- Chipboard, foam and upholstery
- Fixed to the worktop of the frame of the desk
- Pinnable
- Optional function rail with accessories: pencil case, shelf, monitor holder and organizer
- Compatible with desks and benches

## FULL SPECS

#### **FREE STANDING**

- Panel upholstered, Sonic technology structure with A-class acoustics certificate, pinnable
- Zip fastener does not unzip;
- Frame steel pipe
- Filling acoustic nonwoven with high sound absorption and dispersion properties
- Foot powder-coated metal
- Rotation 360º each panel rotates independently


## 3.

## **WALL PANELS**

#### 4

## **CEILING PANELS**

- Sonic technology with Class A certificate guarantees panels' acoustic properties
- Acoustic nonwoven filling and fabric cover are responsible for the high sound absorption capacities
- Chipboard frame helps the panels keep their shape while hanging
- The wide range of available shapes makes it easy to fit the panels into an arrangement or design
- Designed for offices, universities, schools, libraries and other public spaces





# **SLYDE BOOTHS**

Office Phone Booths. Available in 3 sizes. Fully customizable.


## **ACCESSORIES & FEATURES**

- Enhanced ergonomic and comfort
- Advanced lighting and ventilation
- Good sound absorption and insulation
- Design and wide customization possibilities



WE OFFER A VARIETY OF COLOR, MATERIAL-FINISH, AND INSERT CUSTOMIZATIONS FOR SLYDE BOOTHS.







# **KOMPACT**

Flexible & Sustainable Storage System

## **ACCESSORIES & FEATURES**

- Variety of customizations and configurations
- High quality plywood or laminate material
- Pre-slotted grooves for storing any sized

TOTem portable workstation



WE OFFER A VARIETY OF COLOR,
MATERIAL-FINISH, AND INSERT
CUSTOMIZATIONS FOR THE KOMPACT





# **KOMPACT**

Flexible & Sustainable Storage System

## **ACCESSORIES & FEATURES**

- Variety of customizations and configurations
- High quality plywood or laminate material
- Pre-slotted grooves for storing any sized

TOTem portable workstation

WE OFFER A VARIETY OF COLOR,
MATERIAL-FINISH, AND INSERT
CUSTOMIZATIONS FOR THE KOMPACT



## WWW.SLYDEINNOVATIONS.COM



## WWW.SLYDEINNOVATIONS.COM